





SCAGLIA INDEVA

The Company was founded in 1838 by the Scaglia family and remains in their ownership to the present day. It was the foundation stone of an important industrial group, which has now diversified into a wide range of commercial and manufacturing businesses, with plants and subsidiaries worldwide.



Internal Material Handling Experts

Today, Scaglia Indeva is recognised worldwide as the supplier of state of the art materials handling solutions, individually designed with the purpose of improving ergonomics, safety and productivity in manufacturing and Logistics. We boast extensive expertise in designing solutions that are compliant with the latest Directives, Standards and Guidelines on ergonomics and safety as well as Lean Manufacturing principles. The INDEVA[®] solutions range of products includes Intelligent Assist Devices, AGVs and Modular Structures.

AGVs INDEVA® have been chosen by large manufacturing companies in the Automotive, Mechanical, Electronic and Fashion Industries, because we provide our customers with expert, dedicated attention to their requirements from concept to commissioning and beyond.

Shown below is a layout of a typical AGV route in a manufacturing environment.



INDEVA® AGV **Advantages**



Precise and safe operation

Very definite logistic flow with fixed route. Operation 24/7 with no human intervention required. Elimination of the risks associated with use of forklift trucks. No damage caused by AGVs to goods, machinery or permanent structures.

Easy-to-assemble and easy-to-maintain

Thanks to "all plugs" feature.

Advanced programming interface

Quick and easy programming by means of a touch panel or PC interface. Possibility to introduce interfaces with external input/output signals.

Higher speed and stability in turns

A closed loop control system enables precise tracking of the magnet guide tape without deviation or variation.

Flexibility

No conventional materials-handling infrastructures required. The number of AGVs can be increased as business grows. Updates are possible without shutting down the entire system.

Work flow shared efficiently and dynamically between AGVs in use. Routes are easy to reconfigure if needed, new AGVs easily added. Compatibility with any type of automation. Traffic management system guaranteed to avoid collisions.

Efficient, reliable and flexible transport

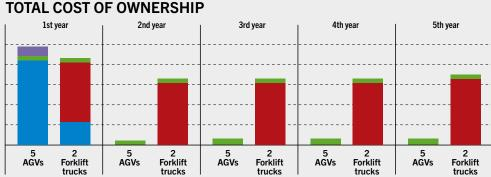
Just-in-time delivery. No destination errors. More precise inventory management. Elimination of material stocked on the production floor.

Optimum quality to price ratio

Low running and maintenance costs.

VS

Annual costs comparison: 2 forklift trucks + operators vs. 5 AGVs



TECHNICAL DATA

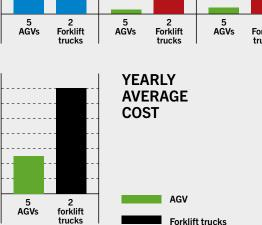
Forklift trucks speed: about 6 km/h AGV speed: about 2,4 km/h Daily work hours: 8



To carry out the tasks performed by 2 forklift trucks with operators travelling at an average speed of 6 km/h you need 5 AGVs travelling at 2 km/h.

Graphs showing total and average cost comparison over a period of 5 years.

Average year cost over a 5 year period for 5 AGVs is about 1/3 of the average cost for 2 forklift trucks.



INDEVA® AGV Standard models

INDEVA® AGV standard models range comprises Tugger AGV 750 -1500 kg and Tunnel AGV 750 kg.

Main features:

The AGVs follow a magnetic tape which is quickly and easily laid along the required route. Each standard AGV can be configured for different functions and can be upgraded from a range of optional accessories.

An INDEVA® AGV is programmed for automatic start by means of either a preset timing or reception of a signal from customer's line.

Comes complete with standard interfaces. Customer can use these to perform special functions or to control external devices.



INDEVA® TUGGER AGV 750 - 1500 kg

INDEVA® TUGGER AGV is typically a standard product used to tow a train of trolleys. We can supply trolleys designed according to the materials to be moved.







INDEVA® TUNNEL AGV 750 kg

INDEVA® TUNNEL AGV is used to move trolleys through the workshop and warehouse. This AGV positions itself beneath a trolley or cart that, using a fully automated pinhook system, is then guided to the destination. At the destination, the AGV moves forward, automatically releasing the full trolley and hooking the empty trolley for return to the warehouse. Towing capacity up to 750 kg.

This AGV model is largely used to transport accessory kits from warehouse to the assembly line of automotive industries.



A JOVA

N HOOK OUT



INDEVA® AGV Custom solutions

A custom built INDEVA® AGV is designed specifically to meet special site and operational requirements regarding structure, layout, size and program.

Custom AGVs can be constructed to your exact specifications using either modular pipes and joints from our INDEVA Lean System[®] range of components or a steel base structure.

Samples of custom solutions

The INDEVA® AGV shown below is complete with power driven rollers for uploading large containers from the conveyor line that carries material between the warehouse and assembly line. It can carry loads up to 1500 kg.

INDEV^A

An INDEVA® custom gravity AGV is used to transport boxes and small containers in both directions between the warehouse and assembly line. The loading/unloading of the boxes from/to the AGV is carried out with a completely automatic and simple mechanism using gravity to slide boxes from the AGV to the rack and vice-versa. The dimensions of the roller tracks are designed according to the size and the number of boxes to be carried.

We study in depth your material flow and requirements, then design solutions that best suit your product type and work cycles. We provide the complete program allowing the AGVs to perform all the required tasks.



These AGVs are equipped with custom made power driven conveyors, matched by similar conveyors at the load and offload positions. On arrival at correct location, the AGV establishes contact with the conveyor using WI-FI. This sets both powered conveyors rotating at the same speeds so providing a smooth, controlled transfer of product. Potential applications are the transfer of heavy loads and fragile materials.



Kit of standard AGV modules

The kit is complete with safety light, battery charger and fully marked wiring for easy assembly; you can convert a trolley yourself with the help of the included manual or optionally by attending a training. Alternatively, we can do the job for you. It is possible to purchase a kit of standard INDEVA[®] modules to turn your trolley into an AGV.



INDEVA® AGV Accessories

A range of accessories and options are available to enhance your AGV with items for: power system, route & markers, communication & control and custom trolleys.



Power System

Battery trolley

Made with INDEVA Lean System[®] modular structure. Very useful accessory for changing batteries: the battery smoothly slides unto the AGV and from the AGV to the trolley by means of roller tracks.

Battery pack

Spare standard batteries are available in 40A/h and 70A/h 24 volt DC. Batteries of different capacities are available on request.



Trickle charger

Each AGV crosses a charging point whilst travelling which helps to maintain the battery in a charged condition.

Recharging station with plate fixed onto the floor and item fixed on the AGV.



Route and Markers

We design the route and lay the magnetic tape to your specific requirements.

Magnetic markers

Glued or fixed with resin to the floor are the indicators where each AGV must stop to carry out a task.

RFID (Radio Frequency IDentification)

System for the univocal identification of position so that an AGV can be added to the route without any external input.





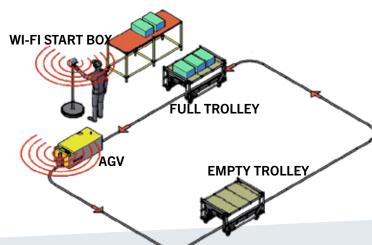


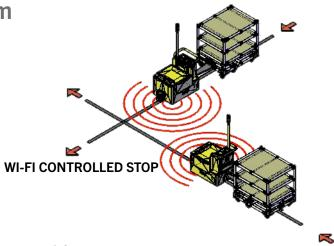
~

Communication and Control System

Wi-Fi Device

You can equip your AGV with a WI-FI card to allow it to communicate with other devices, for example other AGVs, to control crossings or Start-Box, etc..





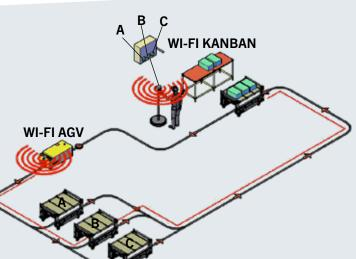
WI-Fi Start-Box

Bridge

Remote Push Buttons allows to start AGVs by means of Wi-FI. This device can be installed near the operator, not on the AGV, in order to improve ergonomics for the operator. This accessory can be also used in order to interface an AGV with other machines on the line.

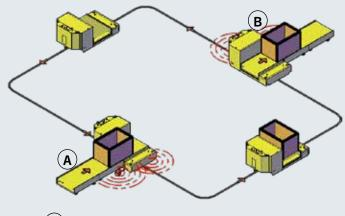
Electronic Kanban

The Electronic Kanban System, using the wi-fi network, allows to assign one or more preset tasks to an AGV, by simply pressing the push button related to each task (e.g.: in the drawing buttons marked "A" "B" "C"). These pushbuttons can be placed in different spots of the workshop within a limited distance from the Kanban System. The AGV receives the task only when it is at the start point "0".



The bridge provides an interface between the AGV and the customer's system (e.g.: roller conveyors, production lines, robot, etc..). Communication of all data relative to the transfer of goods according to custom preset sequences

occurs through the Wi-Fi network.



(A) CONNECTION WI-FI LOAD AGV
 (B) CONNECTION WI-FI UNLOAD AGV

9

INDEVA® AGV Supervisor & Controller

It is the brain interacting with all the vehicles in the entire system: it receives from the AGVs information on their position and work parameters and controls crossings and overall traffic flow.

- controls AGV and all the other line components we supply such as roller conveyors, WI-FI start-stop, etc...
- controls crossings
- controls position on the route
- assigns the task to be completed by the AGV
- controls battery level and other parameters
- informs about failure and position of the AGV in case of unplanned stop.

Supervisor Architecture

The system architecture is based on Wi-Fi connections between each vehicle and the access-points placed in different spots of the work area.

The Wi-Fi infrastructure is dedicated to the AGV network.

The control system is installed on a PLC connected to a personal computer, using the SCADA for visualizing the AGV status.

Different devices can be connected within this WI-Fi infrastructure, such as push buttons or I/O modules to achieve a variety of functions



AGV						×		
Numero AGV: 1	IP: 10.005.155.24	8				🛓 🖶 🗙		
1		Program	7	Segmento	702			
	-	Step:	2	Metri Step	(m): 0			
	2	Generico 1:	10	Pinhook	SU			
10	-	Generico 2:	0	Motore	GIU			
1.000	PE	Generico 3:	0	Relé Sic.	OFF			
8.4	e.	WFA [6]	0	Globalen	ON			
		WFA [7]	0					
Velocità (m/min):	0 m/min	0000		စုစုစုစု	, , , , , , , , , , , , , ,			
Km alla Manutenzione:			VO Board 2			Ingressi Condizionali		
	3976	9999	0000	99999	0000			
Km Totali:	84	7 6 5 4			3 Z 1 0	49 50 51		
Tensione Batteria:	24.9 V 94.2%	9999	IO Board :	ၜၜၜၜၜ	, , , , , , , , , , , , , , , , , , ,		ě	
Role KO Re	ole KS1 - KS2	10	sibile 2 Emergenza	Surriscaldamento	Interruttore Automatico	Rele Sicurezza		
	Co	om. Motore Com.	Scheda di Dalla KE	Batteria	Relé K1 - K2	Sensore Ottico		
			lotore Stop Sensore					
WIFI De	eragliamento Com	andi Manuali Ade	lizionale Ottico		Manutenzione	Batteria Scarica	1	
							1 1 1 1 1 1 1 1 1 1 1 1 1 1 1 1 1 1 1	
							(MDE) ²⁰	
							and the second	-
								and the second sec
							No.	
							INDE A	
							A CONTRACTOR	
Wi-Fi	Netwo	ork Sp	ecificatio	ns				
							\frown	
	4 GHz / 5GH							
	addressing;						$\leq 1 $	
	cation: WAF							
		n power (tha	at must cover the	e whole		\searrow	$\overline{}$	
work area)) - 60db.				(v		
				/			5	
				(\A/I	FI Networ		
			\cap	\cap	VV I-	FINELWOI	n)	
				$(\land \land$				
				$\langle \rangle$				
			ľ					
				\bigcirc		-		
						and the second s		
			1	17	Contraction (1998)	~0		
Contraction of the second	- I I I	\frown					TTT	
				//			1 States	
				1				y v
						100	100	
						AP .	9	
	0		/////			10	112 × 112	
PLC			and the second sec	10 C			0 200	
		ACCES	S POINT				C A AC	
							-	

Functions

Layout Real time Visualization

- Visualization of the variables and parameters of • each vehicle or wi-fi device;
 - Vehicle Status:
 - Battery tension;
 - Speed;
 - Running pitch and program;
 - Maintenance request;
- Visualization and management of the alarms, logs • and trends: •
 - Visualization of each wi-fi device connections.

Event manager;

Crossing manager;

Start, stop lights and electronic kanban push buttons manager; Stop lights;

Data analysis and management:

The AGV supervisor allows data analysis in real time, as well as at a later time, as all data is stored. The alarms allow the operator to see current and past working status of each AGV (e.g. "exhausted battery on AGV n° 3). It is also possible to export data such as battery values, number of kilometres travelled, number of stops, etc...

No Cleme Finale			2.0	***** * •	MACTINE MARK AND	to foto - station The former the system by the supervisione manada	atori Industria				
Altarmi attivi	Sovertá res. State			filtements Sequette	- No - Color	Descrative there		Reset Thro		T-ALM ODF - Alterni definition 2-ALM - REX - Alterni recentation 2-ALM - ALT - Alterni availabilit	0
Des DasOs V	Outplus Till	RUBBE	100	Cooce	Descrove		VAUX .	TH. ARM.	the second second	Tepen.	
t - 18.0120181310.00		LAYON, 1993	AL	\$1872	ALKA STOP THITAGE COST	AtttvD	THE .	NICOMOSCREWTO -	Variations, N.D.	9 Prepara N.M. Status Agent Autom	
 III. BALL (2017) - 12 (2017) 		Land Fit	ALL	AC747.	integral sketche Autilitermation	ATTAO .	PMP :	HICONOSCIMENTO	Verplay, N2	2 Repair ALIS 2 1801 Auror Alares	
+ NA.44.2016 1215036		Liver, PFT	ALL	0.000	California Activitia	(MARINE)	Table -	NICONDIGNENTO	Weinford All	2.5agade.AUV 1.6452 Alerti-Alerti	
4. 18-24-200W 12:16-36		Correct, Pdf 1	ALL	45241.	Encle Metrix Advances	Profile 1	Labor -	RICONDOCHENTO:	vaculari. N2	P. 1 Svgreit ALM 2 1405 Alert, Alert	
1 18-01-0018 13 18 M		Laport PPT	ALL	1004	Citare Role K1 - K2	institute (Table:	RICONOSCILENTO .	Variability AG	v 1 Septen AUM 1 SHOT Associations	
x - 18-69 0010 9310 54		Corporate.	46.6	ACCE 1	Arrive Barning Crisis	Part of the local division of the local divi	(Appen)	RICONOBCRENTO	alations, Arp	C & Respired. As 25 7 Indian Associa. Roberts	
1. 444-201113-056		Lapow, FPT	441	ACTVI	Circle Hotory Telakore	ATTIVO	tee .	RICONDECHIENTO	Validations Add	4 4 Deplet ALM, 7 MOR Agent Avent	
N. NUMBER OF STREET,		Lineast Piler	40.	Augus.	ETTIRE Carson Cartaine Australia Suide and America	matrix.	1000	NICONOSCI/ENTO	HARDONE ALL	a a sugara Allar a sale. Agent lights	
 MARK 2019 10 10 101 		Land, PPT	41	A(2)/1	From Demonstree follows (California	matter	fulpe	RICONDIGUENTO -	Saruhanis Ada	C Tritegrani, JLM, 3 SADA Associ Alarma	
 PERSONAL PROPERTY 		LAPINE, PRT .	41.	ADVY.	C1028 (Hell #1. 42)	ATTIVE	the l	HIDONOBCIMENTO	varieties, http://	2 magnet ALM 1 sets Agen Alem	
4		Lorent	461	ADV/	Explained Services Office -	ATTIVS:	freed	RICONDECIMENTO	National Arts	7 2 Repair M.M. 3 Self Ason Alexen	
1 24/02/2018 18:36/00		April 1971	441	A010	Extent Contentwatters Maters Subvariante:	THE OWNER OF THE OWNER	Sales -	RICONDOCISIENTO	Valuetta AS	2 Signal ALM, 1 3404 April April	
 34 x22016 46/8402 		Append TTT	464	ACCUT	Control Computer allower Services & California	(Addition)	harr	INCOMORCHIENTO ·	Verynes Acz	C 2 Designed Ad 64, 7 Marcal Asserts, Augusta	
1 24-13-2010 41-38-80		Layout, 127	ALL	A02/5	Alta Dep Semiat Colo.	ATTR/O	Taxe:	RICONDOCIMENTO	Henders AD	P. E. Degnati, ALSJ-2 (add), Aurory Alerte	
 Device when the processor 		Avoid for the	det t	803	Create And HE	Atttyp	true	RICONOSCRENTO	Handes for	 I megnat ALM I MAD Aware Appen 	
9 (10.02.02/00.96.0010)		Loose FFT	1944	84201	Putton Marco	Publica	Table 1	BICONDISCIMENTO	Variation (A)	- 1 Hogenal ALD, 1 and American	
1 JH 12 10/4 18/8000		18/04/19/1	ALL	ADVIT	C1929 AMB #2	ATTIVO	11.0	NIDONDISCHENTO:	variations. Art	> 2 Imphil.hclif 1 Intil Agent Autor	
* 114 CLID # 18 (81)C		Lorence 2471	-61	ATTIN:	Frank Million Tolland	inafter 1	Adre.	ROMORCENTO	Harverne ACT	P. 2 Disput ALLS 1 and Allow Name	
8 29.32.20 m 02.20.00		Laping, FFT	ALL .	AG15'	Clear Carriel at Manual	rates	Appen	RICONDSCILENTO .	Halataka, Add	7.2 Segred ALM (2 MOLASH) Assoc	
AND DOMESTIC											



INDEVA® AGV Custom Trolleys

We can design and manufacture custom trolleys for the INDEVA® TUGGER and TUNNEL AGVs. We can give guidance in the design and manufacture of the trolleys and the best system for the automatic loading/ unloading of materials.

Options available for Custom trolley structure

- Steelwork structure
- **Modular INDEVA Lean System**[®] **structure;** This allows to build it to your exact specifications, at a reduced cost.



Custom U-shaped base to lodge trolleys.

This system allows quick trolley replacement with no need to unhook the trolley from the train.

A convoy consisting of a tractor and several trailer trolleys can travel more easily and safely when all vehicles move along the same trajectory.

Our auto-synchronised steering system, made with high precision rigid guide bars, needs no maintenance and guarantees that the entire convoy will follow a single track, with gaps of only a few millimeters.

The design begins by studying the floor plan and cargo size, to identify the best possible route to suit the turning circle of the train.





INDEVA® AGV Technical data



	Tugger/Tunnel 750 Kg	Tugger 1500 kg		
POWER SUPPLY	24 Volts DC	48 Volts DC		
DRIVE UNIT	Motor type DC Brushless (with brake) power 100W x 2	Motor type DC Brushless (with brake) power 400W x 2		
TOWING CAPACITY	Max towing capacity: 750 kg	Max towing capacity: 1500 kg		
TOWING FORCE	350 N - 36 kgf - (maximum at max speed)	700 N – 72 kgf (maximum at max speed)		
MAX SPEED	50 m/min (selectable from 5 to 50 m/min)	50 m/min (selectable from 5 to 50 m/min)		
GUIDANCE SYSTEM	Magnetic	Magnetic		
DIRECTION	Forward	Forward		
STEERING SYSTEM	Differential speed between drive wheels	Differential speed between drive wheels		
MIN TURNING RADIUS	600 mm	1000 mm		
MAX FLOOR INCLINATION	1%	1%		
FLOOR LEVELNESS	± 5 mm every 2 meters	± 5 mm every 2 meters		
STOP PRECISION	± 30 mm	± 30 mm		
BATTERIES	Set of 24V (2x12V) Gel 40Ah or 70 A/h (charger included)	Set of 48V (4x12V) Gel 135A/h (charger included)		
BATTERY RUN TIME	About 6 hours for 40A/h and 10 hours for 70A/h	About 16 hours		
PROGRAMS	56 programs - 250 lines each program	56 programs - 250 lines each program		
DIMENSIONS LxWxH Tugger	965 mm x 544 mm x H 1.500 mm	1400 mm x 920 mm x H 1150 mm		
DIMENSIONS LxWxH Tunnel	1.350 mm x 570 mm x H 450 mm			
OBSTACLE SENSOR	SICK Laser Scanner 8 zones	SICK Laser Scanner 8 zones		
SAFETY	According to all relevant standards (EN1525, EN13839): Obstacle sensor, flashing lamp, melody unit, emergency stop button, turn indicators (optional)			





Scaglia INDEVA Italy	Scaglia INDEVA SpA Headquarters and Production Unit Via Marconi, 42 24012 Val Brembilla (BG) Tel. +39 0345 59 411 Fax +39 0345 59 500 info@it.indevagroup.com www.indevagroup.it
Scaglia INDEVA Germany	Scaglia INDEVA GmbH Esslinger Str. 26 D-73249 Wernau Tel.+49 (0) 7153 55049-0 Fax +49 (0) 7153 55049-69 info@de.indevagroup.com www.indevagroup.de
Scaglia INDEVA France	Scaglia INDEVA SARL 215 Rue Henry Barbusse 95100 Argenteuil Tel.: +33 (0) 1 39 19 30 30 Fax: +33 (0) 1 39 19 63 24 info@fr.indevagroup.com www.indevagroup.fr
Scaglia INDEVA United Kingdom	Scaglia INDEVA Ltd Coney Green Business Centre, Clay Cross Chesterfield, Derbyshire S45 9JW Tel. +44 (0) 1246 25 23 33 Fax +44 (0) 1246 25 23 34 info@uk.indevagroup.com www.indevagroup.co.uk
Scaglia INDEVA Sweden	SCAGLIA INDEVA Nordic AB Torbornavägen 24 253 68 Helsingborg Tel. +46 (0) 424002460 info@se.indevagroup.com www.indevagroup.se
SIT INDEVA United States	S.I.T. INDEVA Inc. 3630 Green Park Circle Charlotte, NC 28217 Tel. +1 704 357 8811 Fax +1 704 357 8866 info@sit-indeva.com www.indevagroup.com
SIT INDEVA P. R. of China	SIT INDEVA (Shanghai) Ltd Shanghai Nanhui Industrial Park #2 Building, No 269 YuanZhong Rd. 201300 Tel. +86 (21) 5108 2206 - 137 Fax +86(21) 6486 3511 info@cn.indevagroup.com www.indevagroup.cn
Scaglia INDEVA <mark>Russia</mark>	Scaglia INDEVA Rus LLC Moscow, Kaluzhskoye shosse, 23-y kilometr, 14c3, office 90-91, Russia Tel. +7 (812) 4495016 info@ru.indevagroup.com www.indevagroup.ru

